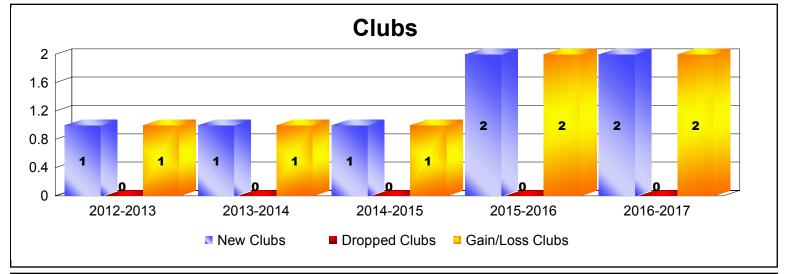
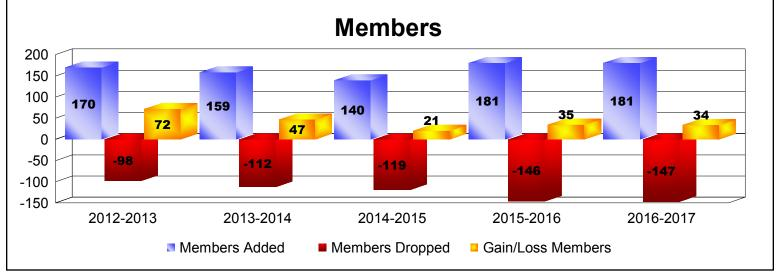
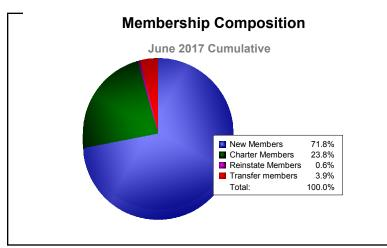
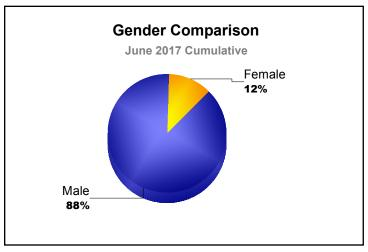
District 111WL As of June 2017 Cumulative

Year	New Clubs	Dropped Clubs	Gain/ Loss Clubs	New Members	Charter Members	Reinstate Members	Transfer Members	Total Member Added	Total Members Dropped	Gain/ Loss Members
2012-2013	1	0	1	132	31	0	7	170	-98	72
2013-2014	1	0	1	129	21	4	5	159	-112	47
2014-2015	1	0	1	110	26	1	3	140	-119	21
2015-2016	2	0	2	126	48	1	6	181	-146	35
2016-2017	2	0	2	130	43	1	7	181	-147	34
Average	1	0	1	125	34	1	6	166	-124	42









MBR0065 Page 1 of 1 7/21/2017 12:49:43PM